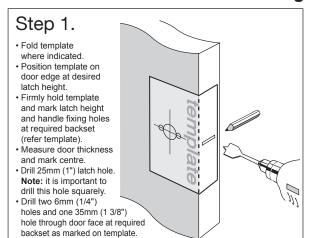
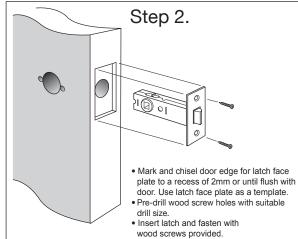
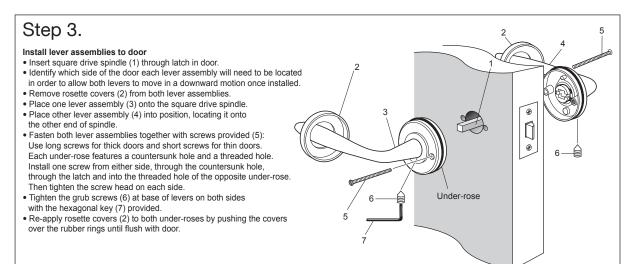


Installation Instructions for Moda Series Passage Leversets







Carefully follow these instructions when installing. Screws to be tightened to a recommended 2.5Nm torque.

NOTE:

for passage applications

Important Note

Only drill holes applicable to 60mm backset.
70mm backset privacy latch available separately - see your stockist.

Mark cent re-line Mark cent re-line of latch hole

latch hole

FOLD HERE

Fit here on door edge it here ondoor edge BACKSET 60mm (2 3/8") 3/4") 3 **BACKSET 70mm** 6mm (1/4") hole (drill first) **Important Note** 35mm (1 3/8") hole Drill 6.0mm holes before (drill second) 35mm hole for ease of drilling Suits doors 32mm (1 1/4") to 45mm (1 3/4") thick. 6mm (1/4") hole (drill first) **ALLEGION** schlage.co.nz Installation template